
Ultimaker

Ultimaker NylonTechnical data sheet



General overview

Chemical composition See Ultimaker Nylon safety data sheet, section 3

Description Used by many manufacturers worldwide, Ultimaker Nylon is well

known for its impressive durability, high strength-to-weight ratio, flexibility, low friction, and corrosion resistance. Enjoy a seamless 3D printing experience due to the reduced speed of humidity absorption

when compared to other Ultimaker Nylon filaments

Key features Industrial-grade impact and abrasion resistance, durable, high

strength-to-weight ratio, low friction coefficient, and good corrosion

resistance to alkalis and organic chemicals.

Applications Functional prototyping, tooling, and industrial modeling.

Non-suitable for Food contact and in vivo applications. Applications where the printed

part is exposed to temperatures higher than 89 °C

Filament specifications

DiameterMethod (standard)
–Value
 $2.85 \pm 0.05 \text{ mm}$ Max roundness deviation–0.05 mmNet filament weight–750 gr

Filament length – ~ 103 m

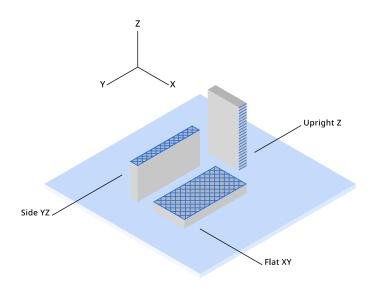
Color information

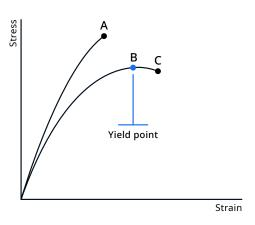
ColorColor codeTransparentN/ABlackRAL 9011

Mechanical properties

All samples were 3D printed. See 'Notes' section for details.

	Test method	Typical value		
		XY (Flat)	YZ (Side)	Z (Up)
Tensile (Young's) modulus	ASTM D3039 (1 mm / min)	2331 ± 55 MPa	2336 ± 75 MPa	2300 ± 64 MPa
Tensile stress at yield	ASTM D3039 (5 mm / min)	63.1 ± 1.1 Mpa	65.3 ± 0.5 MPa	No yield
Tensile stress at break	ASTM D3039 (5 mm / min)	40.4 ± 2.2 MPa	42.3 ± 1.3 MPa	23.0 ± 2.3 MPa
Elongation at yield	ASTM D3039 (5 mm / min)	6.1 ± 0.2%	6.5 ± 0.1%	No yield
Elongation at break	ASTM D3039 (5 mm / min)	>120%	>130%	1.7 ± 0.2%
Flexural modulus	ISO 178 (1 mm / min)	1872 ± 90 MPa	1052 ± 56 MPa	1060 ± 58 MPa
Flexural strength	ISO 178 (5 mm / min)	82.9 ± 3.1 MPa at 6.6% strain	63.4 ± 2.8 MPa at 7.5% strain	36.6 ± 3.0 MPa at 4.0% strain
Flexural strain at break	ISO 178 (5 mm / min)	No break (>10%)	No break (>10%)	4.0 ± 0.3%
Charpy impact strength (at 23 °C)	ISO 179-1 / 1eB (notched)	13.7 ± 1.2 kJ/m ²	-	-
Hardness	ISO 7619-1 (Durometer, Shore D)	81 Shore D	-	-





- A. Tensile stress at break, elongation at break (no yield point)
- B. Tensile stress at yield, elongation at yield
- C. Tensile stress at break, elongation at break

Print orientation

As the FFF process produces part in a layered structure, mechanical properties of the part vary depending on orientation of the part. In-plane there are differences between walls (following the contours of the part) and infill (layer of 45° lines). These differences can be seen in the the data for XY (printed flat on the build plate - mostly infill) and YZ (printed on its side - mostly walls). Additionally, the upright samples (Z direction) give information on the strength of the interlayer adhesion of the material. Typically the interlayer strength (Z) has the lowest strength in FFF.

Note: All samples are printed with 100% infill - blue lines in the ilustration indicate typical directionality of infill and walls in a printed part.

Tensile properties

Printed parts can yield before they break, where the material is deforming (necking) before it breaks completely. When this is the case, both the yield and break points will be reported. Typical materials that yield before breaking are materials with high toughness like Tough PLA, Ultimaker Nylon and CPE+.

If the material simply breaks without yielding, only the break point will be reported. This is the case for brittle materials like PLA and PC Transparant, as well as elastomers (like TPU).

Thermal properties

Samples marked with an asterisk (*) were 3D printed. See 'Notes' section for details.

Test Method ISO 1133 (250 °C, 1.2 kg)	Typical value 6.2 g / 10 min	
Heat deflection (HDT) at 0.455 MPa*ISO 75-2 / B		
ISO 306 / A120	169.6 ± 0.8 °C	
ISO 11357 (DSC, 10 °C / min)	55.1 °C	
ISO 11357 (DSC, 10 °C / min)	188.4 °C	
	ISO 1133 (250 °C, 1.2 kg) *ISO 75-2 / B ISO 306 / A120 ISO 11357 (DSC, 10 °C / min)	

Other properties

Specific gravity ISO 1183 1.14 g / cm³

Notes

*3D Printing: all samples were printed using a new spool of material loaded in an Ultimaker S5 Pro bundle with engineering intent profiles using 0.15 mm layer height with AA0.4 printcore and 100% infill, using Ultimaker Cura 4.9. Samples were printed 'one-at-a-time'. Printed samples were conditioned in room temperature for at least 24h before measuring.

Specimen dimensions (L x W x H):

- Tensile test: 215 x 20 x 4 mm
- Flexural/Vicat/HDT: 80 x 10 x 4 mm
- Charpy: 80 x 10 x 4 mm with printed Notch (Type 1eB)

Disclaimer

Any technical information or assistance provided herein is given and accepted at your risk, and neither Ultimaker nor its affiliates make any warranty relating to it or because of it. Neither Ultimaker nor its affiliates shall be responsible for the use of this information, or of any product, method or apparatus mentioned, and you must make your own determination of its suitability and completeness for your own use, for the protection of the environment, and for the health and safety of your employees and purchasers of your products. No warranty is made of the merchantability or fitness of any product; and nothing herein waives any of Ultimaker's conditions of sale. Specifications are subject to change without notice.

Version v2.00

Date April 20, 2022